

# BRITISH Student Transcripts Service

# Information For Students

**StudentTranscripts Service** (STS) is an online application for students to view their school marks, transcripts, scholarships and send transcripts electronically to post secondary institutions and employers.



**Get Started** 

To register for STS students will need:

- Personal Education Number (PEN)
- Full legal name
- Date of birth
- Email address
- Go to the Ministry of Education's Transcripts and Certificate website at http://www.StudentTranscripts.gov.bc.ca.
- Step 2 You must sign up for a BCeID before you can use the StudentTranscripts Service. For BCeID signup, you need to: Sign Up for a BCeID
  - Complete the fields to register for a basic BCeID
  - Select your password reset questions and answers (remember these as you will need them if you forget your password)
  - Follow the system prompts and sign up for StudentTranscripts Service.
- Log-in to StudentTranscripts Service using your BCelD.

When registering for the Student Transcript Service using your BCeID, you will be prompted to:

- Enter your student information used by your school (see **Get Started** information above)
- Read the personal data collection info and complete the process by clicking "submit"
- An email will be sent to the email address provided and must be activated within 24 hours of receipt or you will need to complete the registration process again
- Once activated, you will be able to log onto STS using your BCeID and password.

Log in with BCeID

Step 4

From your STS Dashboard, you can choose your post-secondary institutions (PSIs) selections, preview, send and order transcripts, view exam and assessment results and view scholarship information. Please note that all transcripts previewed in the STS are considered unofficial, but official transcripts will be sent out when ordered.

You will need to consent to the STS privacy notice which enables the ministry to send your transcripts to your selected PSIs by paper or electronically depending on how the PSI is able to receive transcripts. Printed copies of transcripts may take up to 3 weeks for processing and delivery to your selected PSIs.

## **Troubleshooting:**

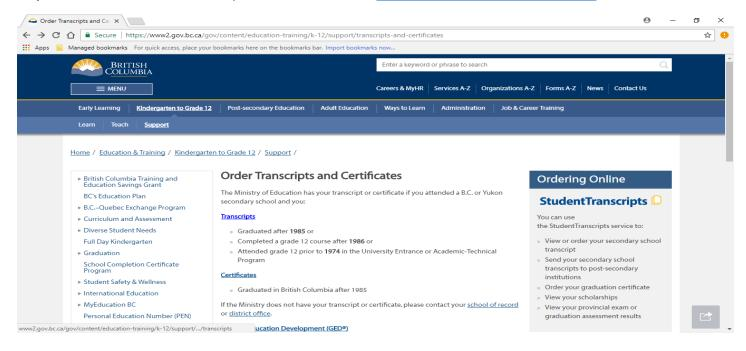
For BCeID questions: https://www.bceid.ca

For StudentTranscripts questions: servicebc@gov.bc.ca.

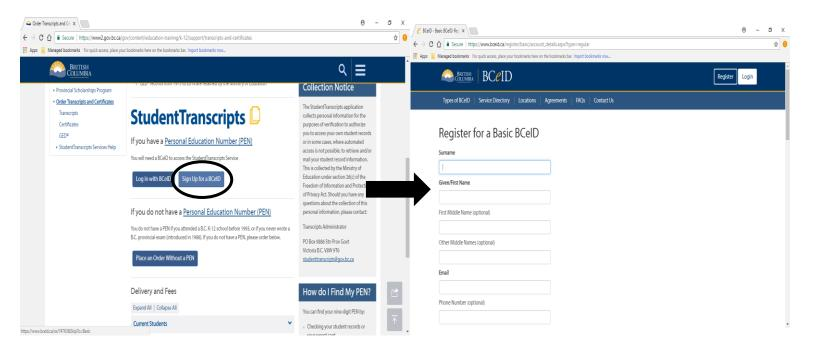
# **Student Transcript Service**

What is Student Transcripts Service (STS)? It is an online application for students to view their school marks, scholarships and transcripts, and send transcripts electronically.

**Step 1**: Go to the student transcript services website at <a href="www.StudentTranscript.gov.bc.ca">www.StudentTranscript.gov.bc.ca</a>



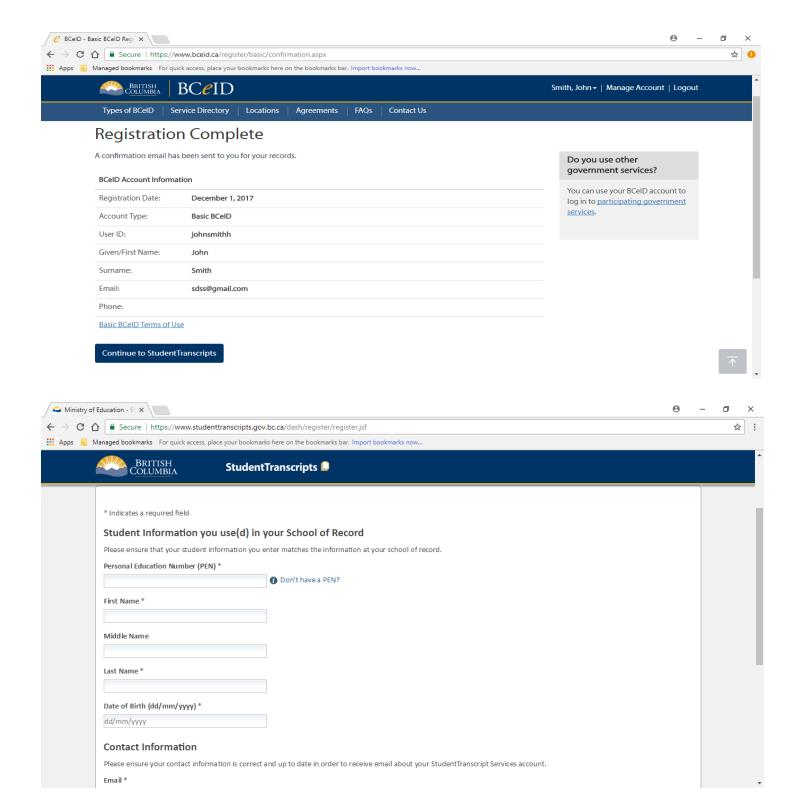
**Step 2:** Scroll down and register for a BCeID account. Follow the system prompts to register for Student Transcript Service (STS).



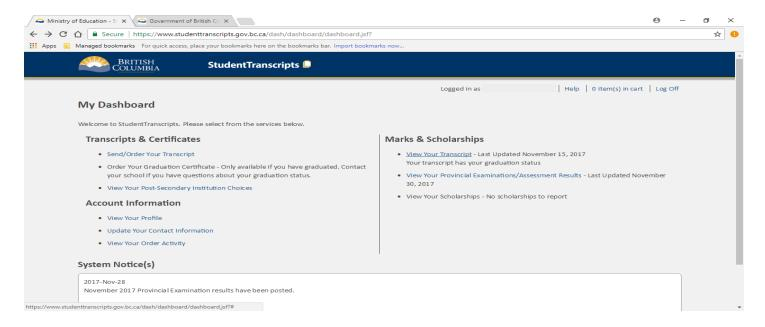
**Step 3**: Once you have completed registration for a BCeID account, you can continue to Student Transcripts and fill out your student information to access your transcripts.

For STS, you will need:

- Personal Education Number (PEN)
- Full Legal name
- Date of birth
- Email Address



Step 4: After filling out your student info and registering for STS, you can now view your transcripts



#### Using the Student Transcript Service (STS) you can:

- View grades and assessment results
- Order and send transcript to post secondary institutions
- View transcripts order, status and history
- Order and send transcript to employers
- View BC scholarship awarded, expiry and redemption status

### **EDUCATION PLANNER BC**

Using Education Planner BC you can do it all: search, plan and apply to BC public universities and colleges

https://www.educationplannerbc.ca/